### DISNEY GENIE SERVICE

Complimentary | Genie+ | Individual Lightning Lane

This help guide is meant to help use the new Disney Genie Service to It's fullest potential.

#### INDIVIDUAL LIGHTNING LANE

Individual Lightning Lane Is the concentrated skip the line access for high demand attractions. It currently ranges In price from \$7-\$25 per person per attraction, and you can currently only do 2 ILL attractions per day, but they can be at different parks.

You do NOT need Genie+ to access Individual Lightning Lane, and you do NOT access Individual Lightning Lane for no cost with Genie+.

These are TWO SEPARATE things.

Individual Lightning Lane is accessed through the MyDisneyExperience App (available In your phone's app store).



#### **MYDISNEYEXPERIENCE APP**

Once Into the app, login to your Disney account that your reservations are linked to.

#### INDIVIDUAL LIGHTNING LANE TIMELINE

TIMELINE	ACTION
7AM	Disney Resort Guests can purchase Individual Lightning Lane attractions
30 Minutes Before Park Opening	Early Theme Park Entry begins for onsite guests (can't use Genie+ or book Individual Lightning Lane attractions, but this extra time is beneficial)
Park Opening	Offsite guests can book Individual Lightning Lane Selections (don't have to be inside park)

#### **TIMELINE NOTES**

- ILLs can be purchased at any point during the day.
- ILLs for newer attractions tend to run out right at 7am.

### INDIVIDUAL LIGHTNING LANE ATTRACTIONS

**As of January 28, 2023** 

MAGIC KINGDOM

**EPCOT** 

DISNEY'S
HOLLYWOOD
STUDIOS

DISNEY'S ANIMAL KINGDOM

Seven Dwarfs Mine Train Guardians of the Galaxy: Cosmic Rewind

Star Wars: Rise of the Resistance Avatar: Flight of Passage



Open the MyDisneyExperience App



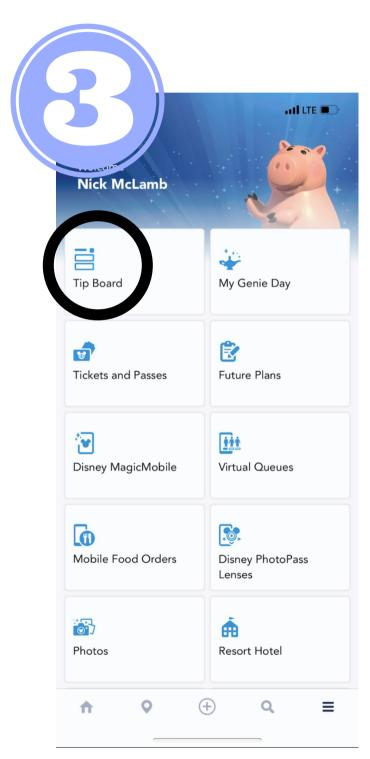
This is your home screen within the MDE App



This will show you what your plans are for the day.

Tap on the 3 Bars In the bottom right corner!

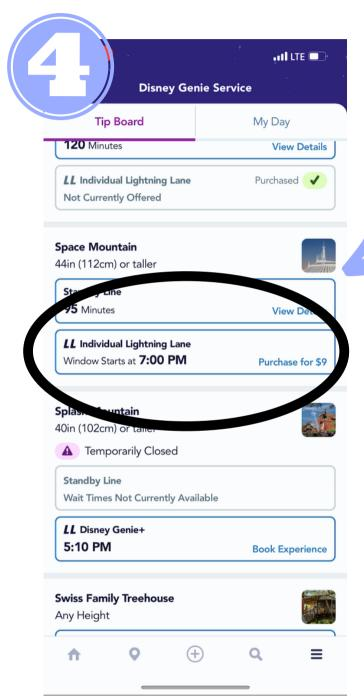
nickmclambtravel.com



This screen shows you all of the options within the MDE app.



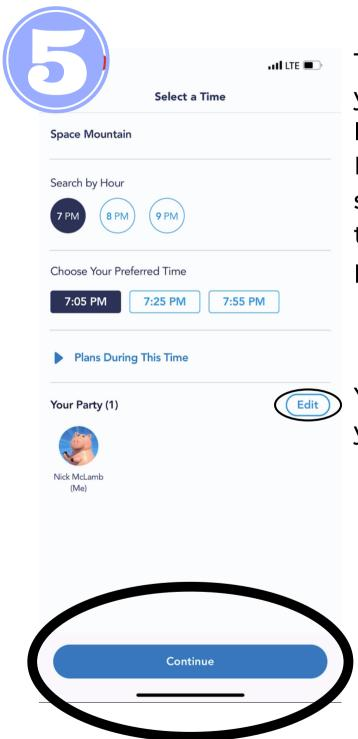
Tap on "Tip Board"



This screen is the "Tip Board".

It shows you current waits and current available Lightning Lane times.

We are tapping on this 7:00pm time for Space Mountain!

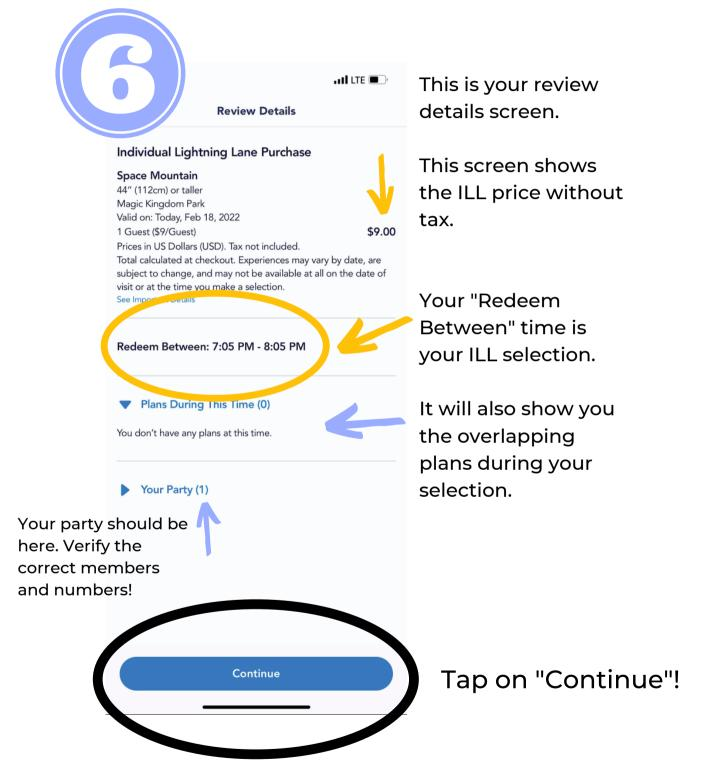


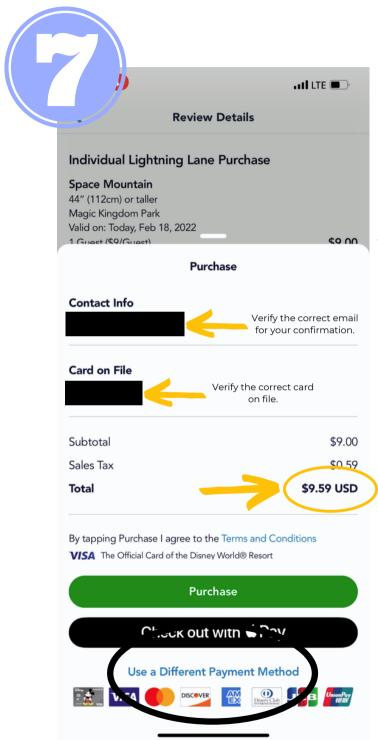
This screen is where you select your Individual Lightning Lane time. You can search by the hour, then choose your preferred time.



You can also edit your party as well.

Tap on "Continue" once you select your time!



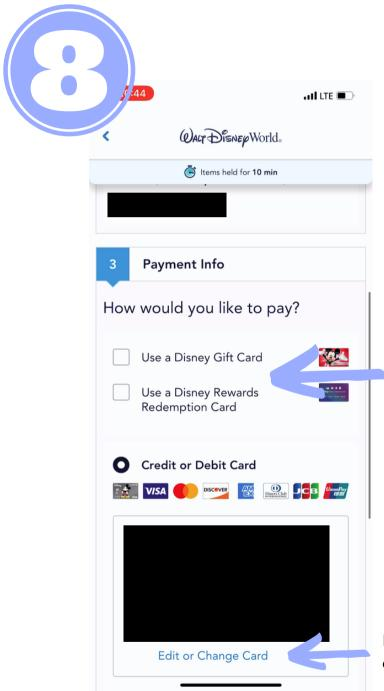


This is the "quick pay" screen.

If you want to use the card on file already, this Is where you would pay. From here you can tap purchase and you are done! You should get a confirmation email, and you are all set.

This is the price of the ILL with tax.

To use a different payment method, tap "Use a Different Payment Method"



This is the "Alternate Pay" page! This is for using a different payment method other than what you have on file.

You can use one of these cards to pay as well!

Edit or change your credit card here!



This is the price summary portion of the "Alternate Pay Page".

From here you can complete your purchase using your alternate payment method.

#### **Price Summary**

Subtotal \$9.00

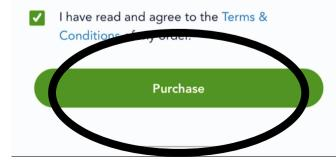
Tax \$0.59

Total Order Price \$9.59 USD

Please review the information you provided and confirm it is

correct. Your card(s) will be charged when you complete the transaction by clicking "Purchase".

Items in this order are valid only at applicable Walt Disney World Resort locations near Orlando, Florida.



This is the total price you are paying with tax.

Tap "Purchase" to complete your purchase! You will get a confirmation email.

## INDIVIDUAL LIGHTNING LANE HELPFUL TIPS

- Guest Experience Team Tent These are located throughout the park, and can help you In the middle of tough Issues when using Disney Genie Service.
- The Individual Lightning Lane is non refundable.

